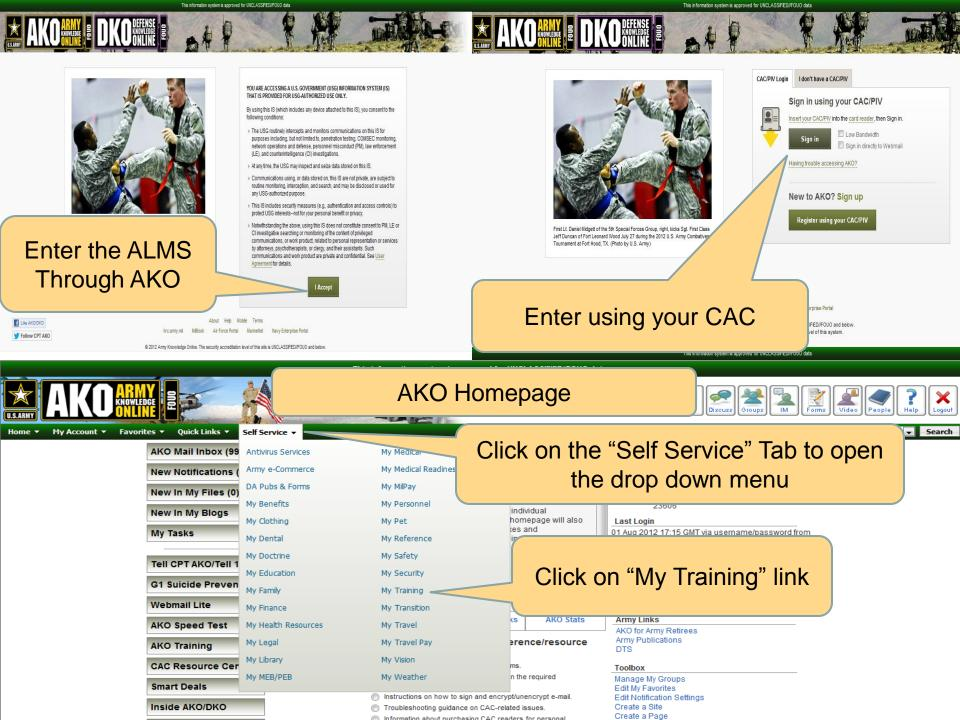




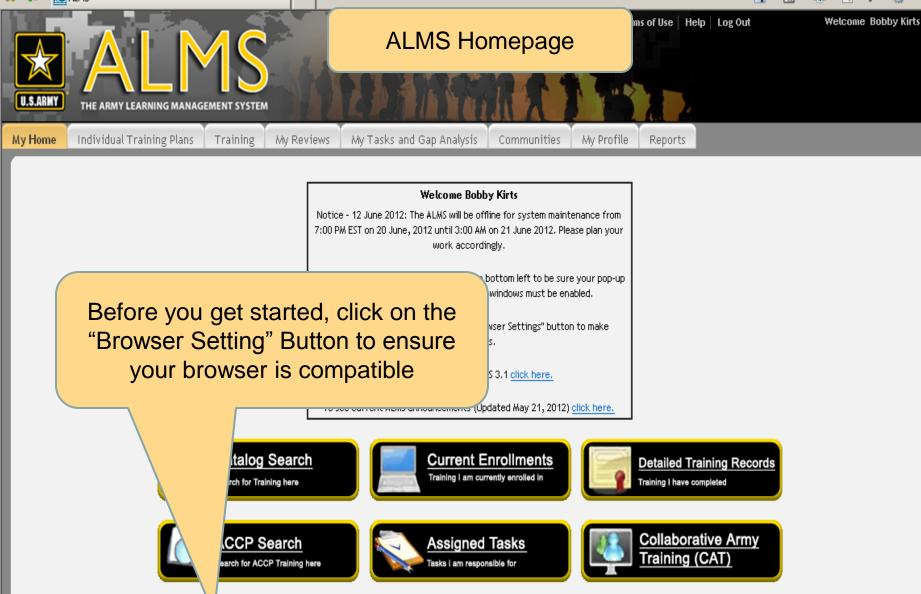


Structured Self Development I


Hints and Tips
For
Taking SSD I















BROWSER COMPATIBILITY

Is Your Internet Browser ALMS Compatible?

The following browser compatibility tests represent the **minimum and required** settings that will allow you to view the majority of ALMS courseware in your internet browser.

		Recommended Requirements	Your System Results	Additional Info
1	Javascript Status	Enabled	Enabled	Click Here
2	Operating System	Microsoft XP, Vista or Win 7	Win 7	Click Here
3	Internet Browser	Explorer 7 or 8	Explorer 7	Click Here
4	Flash Player	10+	11,2,202,22	Click Here
5	Pop-Up Blocker	Not Blocked	Not Blocked	Click Here
6	Cookies Enabled	Yes	Yes	Click Here
7	Screen Resolution	1024 x 768+	1920 x 1080	Click Here
8	Color Depth	32 Bits	32 Bits	Click Here

If you have any additional questions, please contact ATHD directly through e-mail at ask.athd@us.army.mil or call 1-800-275-2872

ALMS Homepage

erms of Use | Help | Log Out

Welcome Bobby Kirts

U.S.ARMY THE ARMY LEARNING MANAGEMENT SYSTEM

My Home

Individual Training Plans

Training

My Reviews

My Tasks and Gap Analysis

Communities

My Profile

Reports

Welcome Bobby Kirts

Notice - 12 June 2012: The ALMS will be offline for system maintenance from 7:00 PM EST on 20 June, 2012 until 3:00 AM on 21 June 2012. Please plan your work accordingly.

Click the "Browser Setting" button on the bottom left to be sure your pop-up blocker is disabled. Browser pop-up windows must be enabled.

Internet Explorer Users: Click the "Browser Settings" button to make adjustments.

To see what is new in ALMS 3.1 click here.

To see current ALMS announcements (Updated May 21, 2012) click here.





Current Enrollments

Training I am currently enrolled in



1st Time User? Check out the **Tutorials**





Assigned Tasks lasks i am responsible for

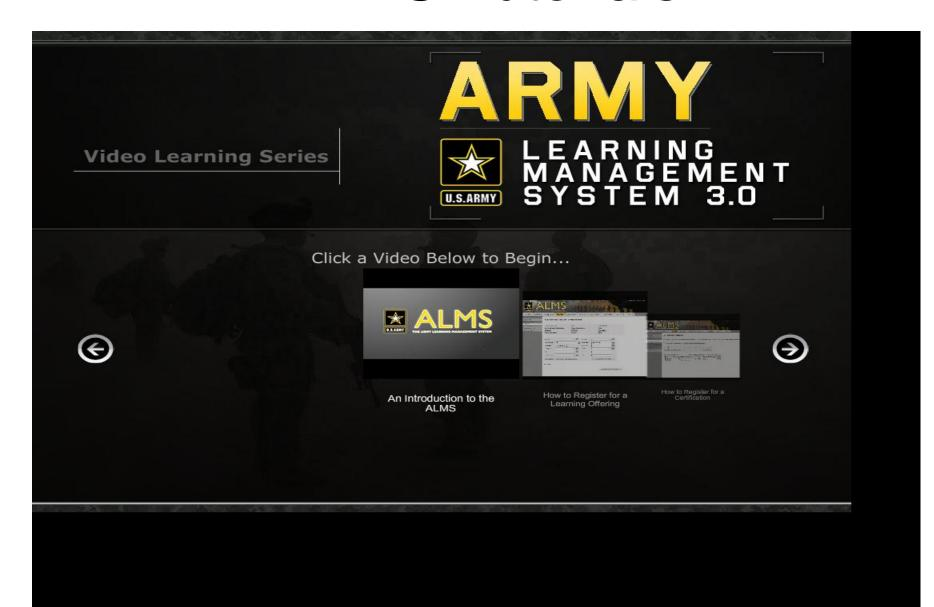


Browser Setting Check Browser Setting requirements





ALMS Tutorials



ALMS Homepage

erms of Use Help Log Out

Welcome Bobby Kirts

My Home

Individual Training Plans

Training

My Reviews

My Tasks and Gap Analysis

Communities

My Profile

Reports

Welcome Bobby Kirts

Notice - 12 June 2012: The ALMS will be offline for system maintenance from

You will have already been registered for SSD. Click on the "Current Enrollments" Button to view your enrollments.

To see current ALMS announceme

ay 21, 2012) click here.





Current Enrollments

Training I am currently enrolled in



Detailed Training Records

Training I have completed





Assigned Tasks Tasks i am responsible for

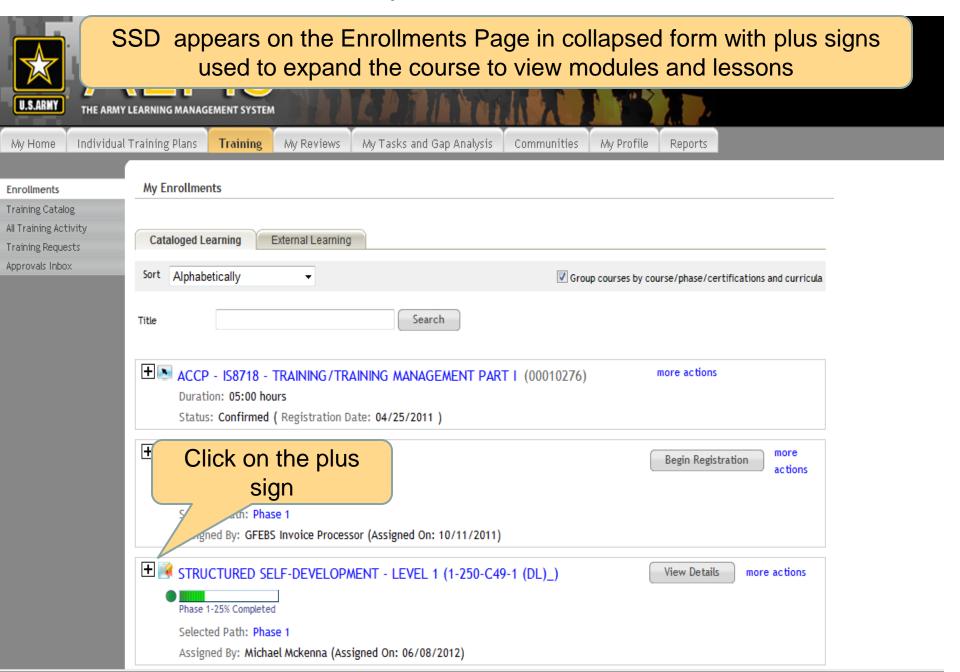
Collaborative Army Training (CAT)





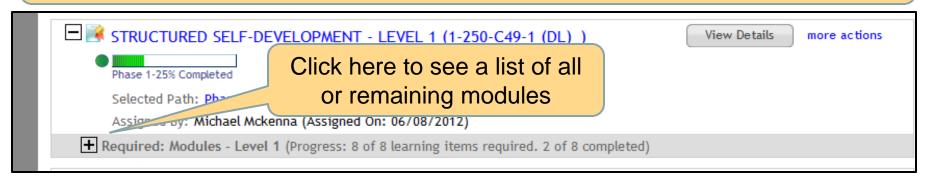


ALMS My Enrollments Screen



Enrollments Screens

Information in the Grey Bar tells you how many learning items have been completed



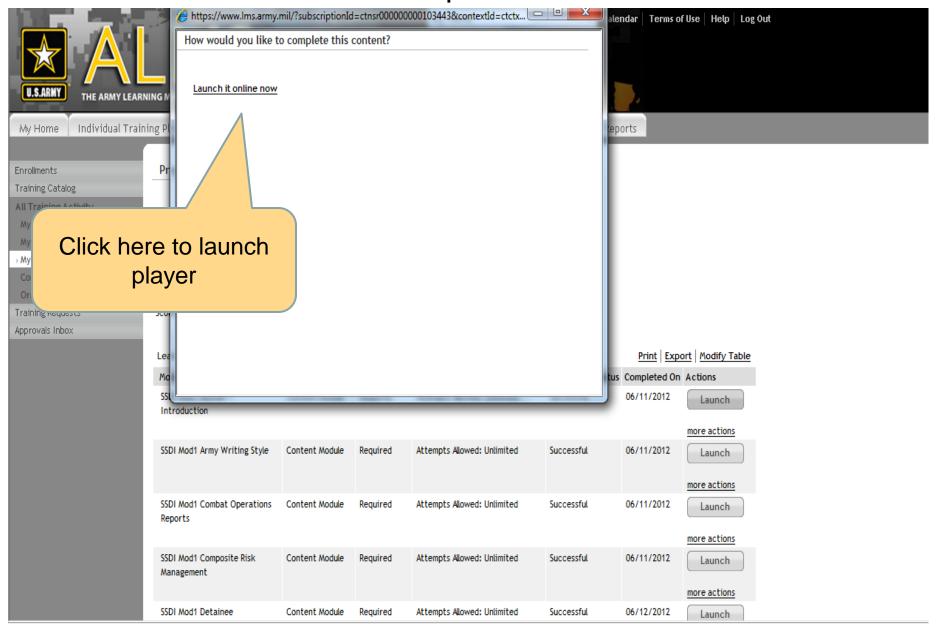
Although there is a launch button at the module level, this button only takes you to the introduction regardless of your progress within the module

List of lessons

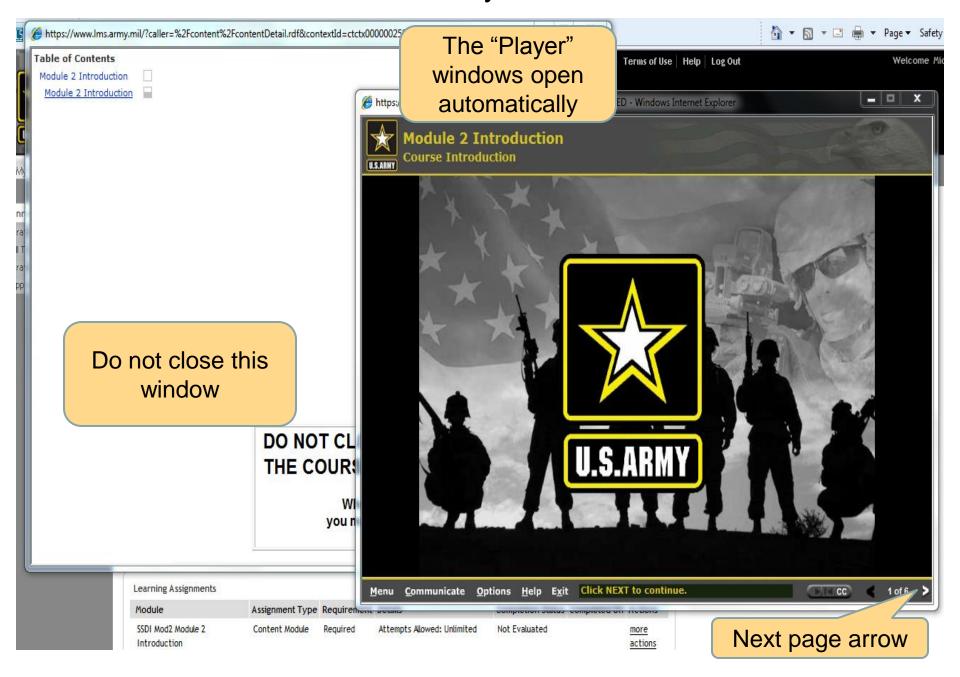


Some lessons may be visible on the next page

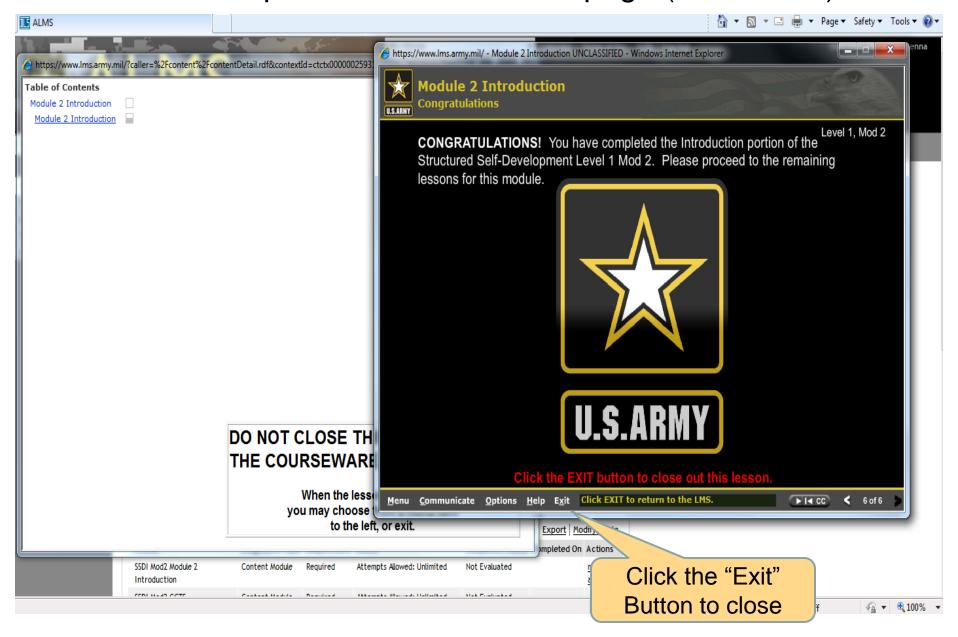
Launch Option Window



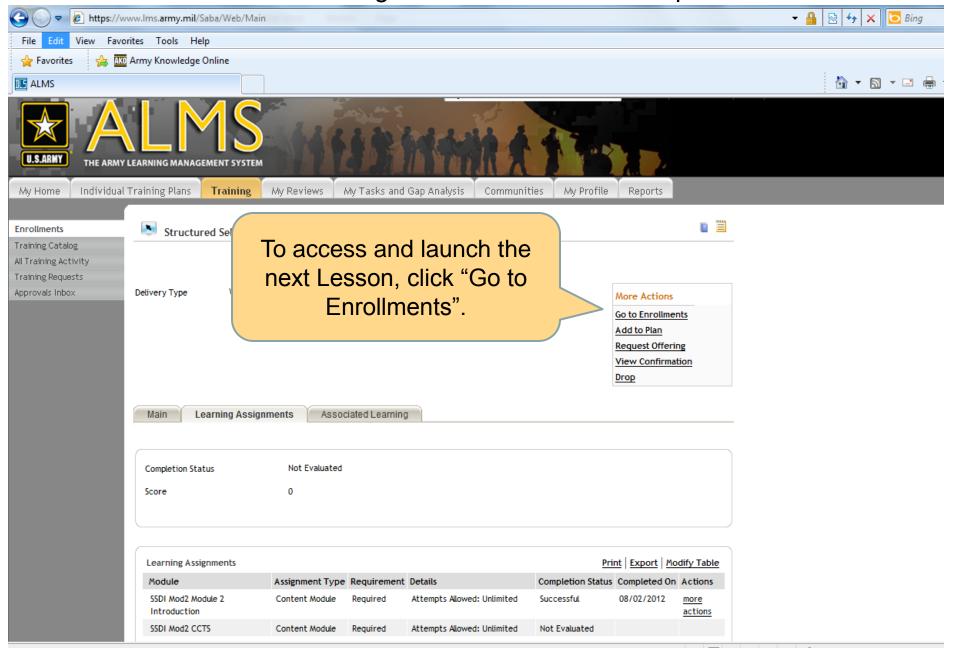
Content Player window



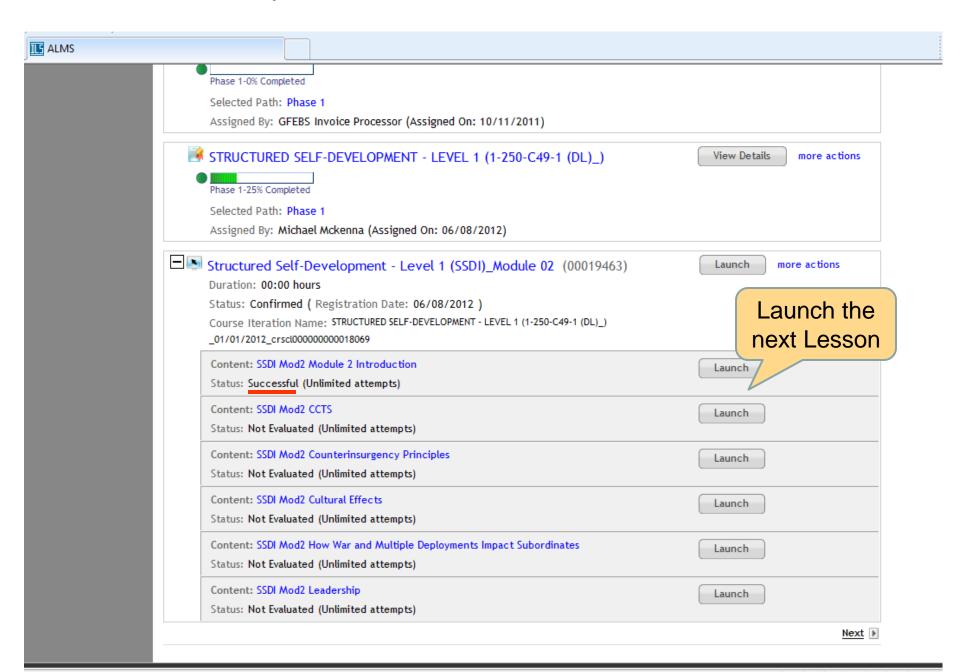
SSD Completion of Lesson Last page (Exit button)



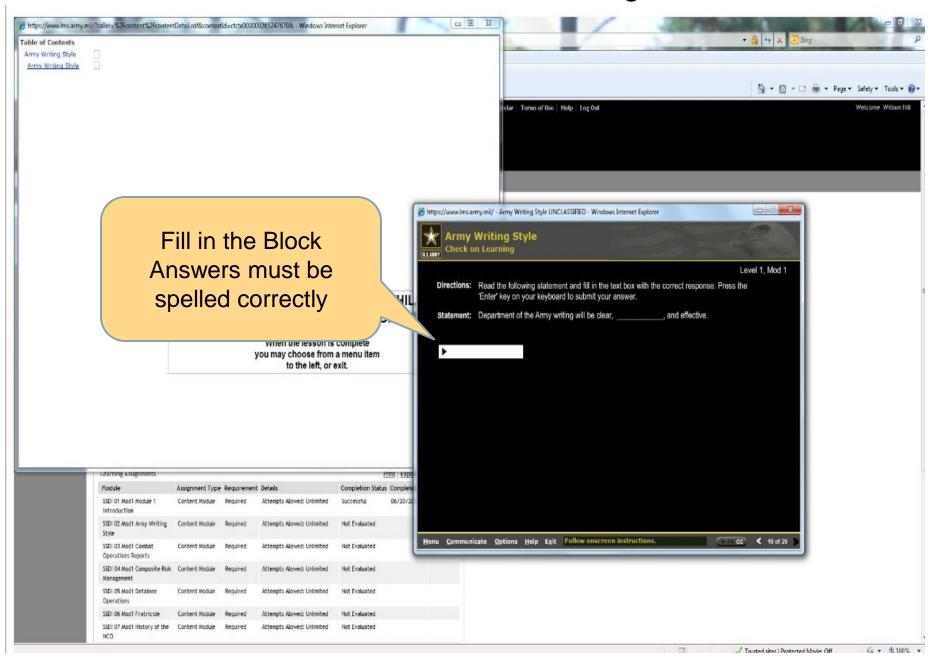
ALMS Enrollments in Progress / SSD Module Completed Successful



ALMS My Enrollments / Launch SSD 1 Module



SSD Check on Learning



ALMS Homepage

erms of Use | Help | Log Out

Welcome Bobby Kirts

My Home

Individual Training Plans

Training

My Reviews

My Tasks and Gap Analysis

Communities

My Profile

Reports

Welcome Bobby Kirts

Notice - 12 June 2012: The ALMS will be offline for system maintenance from 7:00 PM EST on 20 June, 2012 until 3:00 AM on 21 June 2012. Please plan your work accordingly.

If you are having a problem, submit a Help Desk Ticket. Click on the "Help Center" link.





Current Enrollments

Training I am currently enrolled in







Assigned Tasks Tasks i am responsible for









